

CEM C10 212 MID

CEM C10 212 MID, Single-phase energy meter with MID certificate

Code: Q21114. DESCATALOGADO

- > Módules: 2
- > Tariff: 1
- > Certification: MID
- > Transistor output: 1
- > System: Single-phase
- > Measure: Direct
- > Measurement Range (V): 1 x 230
- > Measurement Range (A): 5 (65) A
- > Max. Current (A): 65

Description

Three-phase electrical energy meter with indirect measurement, 5(10)A (, CEM-C31), direct measurement 65 A (CEM-C21) or single-phase energy meter (CEM-C10).

Built-in LCD display (7 digits) with rotating screen system. It can have integrated RS-485 communications, depending on the model. Also features

2 buttons (1 sealable button) for viewing all the measured information. Other features include:

- MID certification, module B+D (depending on the type)
- Class 1 active energy (Class B, in accordance with MID), Class 2 reactive energy
- Complies with the EN 50470 (MID European standards) or IEC 62052-11 standards (international standards), depending on the type.
- Compact size (CEM-C10: 2 modules, 36 mm, CEM-C21 y CEM-C31: 4 modules, 72 mm)
- Resettable partial meter
- 1 programmable impulse output, in accordance with DIN 43864 (CEM-C10, CEM-C31-T1, CEM-C21-T1 models)
- 1 Digital input for Tariff selection and impulse count (CEM-C31-D, CEM-C21-DS)
- Indicates bad connections on the screen
- Energy storage, even in the case of bad connections

Application

- Redundant meter for verifying the energy allocated by the energy provider.
- $\circ~$ Energy consumption report sent to a remote system (PLC/BMS).
- Cost control for achieving a high consumption/unit ratio in industrial processes.
- Display of electrical parameters (V, A, kW, kW·h, PF, etc.), per phase and three-phase.

Circutor

Creation date: 23/08/2025 - CIRCUTOR, SAU reserves the right to make technical changes or modify the content/images of this document without prior notice, in order to improve its reliability, functionality, design or for other reasons. It accepts no liability for any errors, inaccuracies or possible lack of information in this document.

Page 2 of 4



CEM C10 212 MID

Energy meter for DIN rail mounting

Code: Q21114.

Specifications

lastallation category	CAT III 300 V					
Installation category						
Consumption	< 2 W, 10 VA 50 60 Hz					
Frequency	230 V ~ ±20 %					
Nominal voltage	230 V ~ ±20 %					
Mechanical characteristics						
Size (mm) width x height x depth	35 x 90 x 61 (mm)					
Weight (kg)	0,138					
Environmental characteristics						
Relative humidity (without condensation)	5 95 %					
Current measurement circuit						
Consumption	0.3 VA 10 A					
Reference current (Iref)	5 A					
Maximum current	65 A					
Minimum current measurement	0.250 A					
Transition current	0.500 A					
Voltage measurement circuit						
Nominal frequency	50 ó 60 Hz.					
Electrical characteristics						
Insulation voltage, circuit	4 kV RMS 50 Hz durante 1 min					
Standards						
Electrical safety, Maximum height (m)	2000					
Standards	IEC 62053-21, IEC 62053-23, EN 50470-1, EN 50470-3					
User interface						
LED	2 LED: kWh, 1000 imp/kWh, kvarh, 1000 imp/kvarh					
Keyboard	2 Keys					
Display type	LCD					
Maximum value	999999.9 kWh					
Digital transistor outputs						
Quantity	1					

Circutor



CEM C10 212 MID

Energy meter for DIN rail mounting

Code: Q21114.

Maximum current	50 mA	
Maximum voltage	24 Vcc	
Measurement accuracy		
Reactive energy measurement (kvarh)	Class 2.0 (IEC 62053-23)	
Reactive energy measurement (kvarh) Active energy measurement (kWh)	Class 2.0 (IEC 62053-23) Class B (EN 50470)	

Technology / Type

Optical IR port (additional external receiver required)

CEM-C

Energy meter

CODE	ТҮРЕ	Measurement Range (V)	Measurement Range (A)	Communications	Protocol	Transistor output	Digital inputs	Tariff	Certification
Direct th	ree-phase								
Q22411.	CEM-C21-T1	3 x 127/2203 x 230/400	5 (65) A	-	-	1	-	1	IEC
Q22421.	CEM-C21-485-T1	3 x 127/2203 x 230/400	5 (65) A	RS-485	Modbus/RTU	1	-	1	IEC
Q22431.	CEM-C21-485-DS	3 x 127/2203 x 230/400	5 (65) A	RS-485	Modbus/RTU	0	1	2	IEC
Q22412.	CEM-C21-T1-MID	3 x 127/2203 x 230/400	5 (65) A	-	-	1	-	1	MID
Q22422.	CEM-C21-485-T1-MID	3 x 127/2203 x 230/400	5 (65) A	RS-485	Modbus/RTU	1	-	1	MID
Q22432.	CEM-C21-485-DS-MID	3 x 127/2203 x 230/400	5 (65) A	RS-485	Modbus/RTU	0	1	2	MID
Indirect t	three-phase								
Q23511.	CEM-C31-T1	3 x 57/1003 x 230/400	/ 5 (10) A	-	-	1	-	1	IEC
Q23521.	CEM-C31-485-T1	3 x 57/1003 x 230/400	/ 5 (10) A	RS-485	Modbus/RTU	1	-	1	IEC
Q23531.	CEM-C31-485-DS	3 x 57/1003 x 230/400	/ 5 (10) A	RS-485	Modbus/RTU	0	1	2	IEC
Q23512.	CEM-C31-T1-MID	3 x 57/1003 x 230/400	/ 5 (10) A	-	-	1	-	1	MID
Q23522.	CEM-C31-485-T1-MID	3 x 57/1003 x 230/400	/ 5 (10) A	RS-485	Modbus/RTU	1	-	1	MID
Q23532.	CEM-C31-485-DS-MID	3 x 57/1003 x 230/400	/ 5 (10) A	RS-485	Modbus/RTU	0	1	2	MID

CEM-C10 and CEM-C21/C31 without built-in RS-485 communications can optionally communicate with CEM-M-ETH and CEM-M-RS485 modules. Devices with absolute measurements (Abs). For 2 or 4 quadrants, see the Aditional table

Frecuency: 50/60 Hz. Parameters: V, A, kW, kVA, kWh, cos phi

CEM-XXX-TI encoding table - Devices with pulse output (transistor)

CEM-XXX-DS-Devices with digital input for tariff change and impulse meter



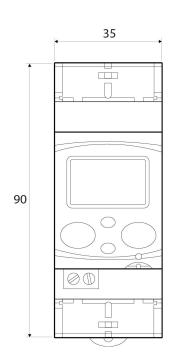
CEM C10 212 MID

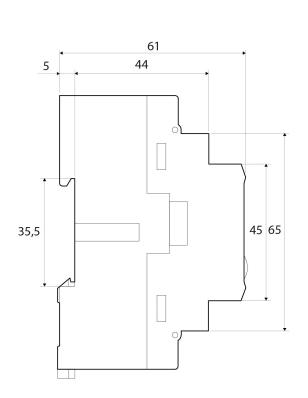
Energy meter for DIN rail mounting

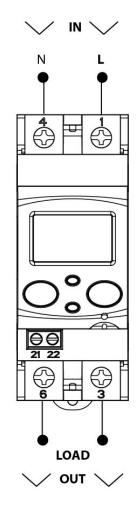
Code: Q21114.

Dimensions

Connections







Circutor