

Code: M58562.

Description

The **CVM-C11** is a power analyzer for a panel (96 x 96 mm) with power logging. Ideal for analyzing electrical and consumption quality variables, such as THD% for voltage and current, as well as individual harmonics for each phase up to the 31st. The inclusion of neutral current measurement lets users detect any imbalance, as well as detect overloads in the neutral conductor. Compact and versatile with measurements in 4 quadrants (consumption and generation), suitable for medium- and low-voltage installations. Display and interface characteristics:

- \circ User-defined parameter display.
- Backlit screen
- \circ On-screen graphic display of instantaneous active power
- On-screen graphic display of all quadrants (Q1, Q2, Q3, Q4).
- $\circ~$ On-screen numerical indication of the value of cos ϕ or PF.
- $\circ~$ On-screen indication of the status of outputs, inputs and/or active tariff.
- LED alarm indicator
- $\circ~$ Costs, kg of CO $_{\!2}$ emitted and operating time per tariff

Application

- Discrimination of power consumption into three tariffs. Ideal for determining consumption during three different work shifts or from three different energy sources (grid, generator and photovoltaic generation), using the digital inputs.
- $\circ~$ Generation of an impulse signal related to cost, kg of CO $_{\rm 2}$ emitted or proportional to energy consumption or generation.
- Alarm control (2 relay outputs + 2 digital outputs) for any instantaneous parameter, whether measured or calculated. Adjustable based on maximum/minimum value, hysteresis (%), NO/NC, connection/disconnection delay and interlocks.

Circutor

Page 1 of 5

Page 2 of 5



CVM-C11-FLEX+3 MFC-FLEX-80

Power analyzer for panel

Code: M58562.

Specifications

AC power supply	
Installation category	CAT III 300 V
Consumption	2,5 5,5 VA
Frequency	50 60 Hz
Nominal voltage	100 270 V ~ ± 10%
DC power supply	
Installation category	CAT III 300 V
Nominal voltage	100 270 Vdc ± 10%
Mechanical characteristics	
Size (mm) width x height x depth	96 x 96 x 67.2 (mm)
Envelope	Self-extinguishing VO plastic
Fastening	Panel
Weight (kg)	1,01
Environmental characteristics	
Protection class	IP 54 (Front), IK 08
Relative humidity (without condensation)	5 95%
Storage temperature	-25+75 °C
Working temperature	-25+70 °C
Current measurement circuit	
Installation category	CAT III 300 V
Nominal current (In)	100 mV/kA (without/sin sensors MFC-FLEX)
Minimum current measurement	0.2 mV
Voltage measurement circuit	
Installation category	CAT III 300 V
Input impedance	> 1.7 MΩ
Frequency measuring range	45 65 Hz
Nominal voltage	230V Ph-N, 380V Ph-Ph
Minimum measurement voltage (Vstart)	10 V ~
Maximum value	300 VF-N /520 VF-F
User interface	
Keyboard	3 keys
Display type	LCD Custom COG





Power analyzer for panel

Code: M58562.

Digital inputs	
Input/output insulation	2000 V
Quantity	2
Туре	NPN
Digital relay outputs	
Electrical life (at maximum load)	60x10 ³ cycles
Mechanical life	10x10 ⁶ cycles
Maximum switching capacity	625 VA / 75 W (AC1)
Digital transistor outputs	
Pulse width	30 ms a 400 ms (Programmable)
Quantity	2
Туре	NPN
Maximum frequency	16 imp / s
Maximum current	50 mA
Maximum voltage	24 Vdc
Measurement accuracy	
Phase current measurement	0.5% (10 300% In), without/sin MFC-FLEX
Reactive power measurement (kvar)	2% without/sin MFC-FLEX
Active power measurement (kW)	1% without/sin MFC-FLEX
Phase voltage measurement	0.2% (5120% Un)
Serial communication	
Protocol	ModBus RTU BACnet
Technology / Type	RS-485

CVM-C11

Power analyzer, panel mounted 96 x96

CODE	TYPE	Measuring Channels	Input current	Transistor output	N° relays	Digital inputs	Communications	Protocol	Harmonics	Power supply
M58531.	CVM-C11-ITF-IN-ETH-ICT2	4	/5 A /1 A	2	2	2	Ethernet	Modbus/TCP BACnet	31	100270 Vac/dc
M58541.	CVM-C11-ITF-IN-485-ICT2	4	/5 A /1 A	2	2	2	RS-485	Modbus/RTU BACnet	31	100270 Vac/dc
M58581.	CVM-C11-MC-IN-485-ICT2	4	/250 mA	2	2	2	RS-485	Modbus/RTU BACnet	31	100270 Vac/dc
M58561.	CVM-C11-FLEX-IN-485-ICT2	4	100 mV/kA	2	2	2	RS-485	Modbus/RTU BACnet	31	100270 Vac/dc

Kits



Power analyzer for panel

Code: M58562.

CODE	ТҮРЕ	Measuring Channels	Input current	Transistor output	Nº relays	Digital inputs	Communications	Protocol	Harmonics	Power supply
M58562.	CVM-C11-FLEX+3 MFC-FLEX-80									
M58563.	CVM-C11-FLEX+3 MFC-FLEX-125									
M58564.	CVM-C11-FLEX+4 MFC-FLEX-80									
M58565.	CVM-C11-FLEX+4 MFC-FLEX-125									

Circutor

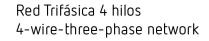


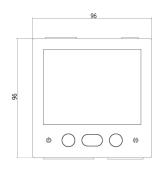
Power analyzer for panel

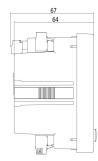
Code: M58562.

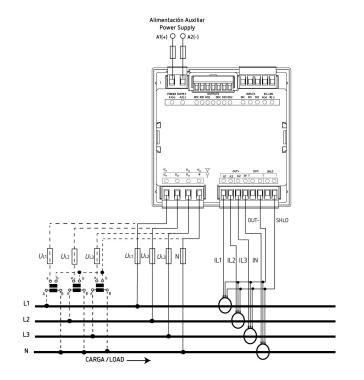
D ·	
1)ime	nsions
Dinne	11310113

Connections









Circutor